FREEDOM'S FOUNDATION


Reclaiming our country and our planet using

TRUTH



CARBON DIOXIDE (CO2) FACTS





FREEDOM'S FOUNDATION

Reclaiming our country and our planet using

TRUTH


CARBON DIOXIDE (CO2) FACTS

Malcolm Roberts

BE (Hons), MBA (Chicago)
Fellow AICD, MAIM, MAUSIMM, MAME (USA), MIMM (UK), Fellow ASQ (USA, Aust)

Project Leader (voluntary)
The Galileo Movement (non-profit)
www.galileomovement.com.au

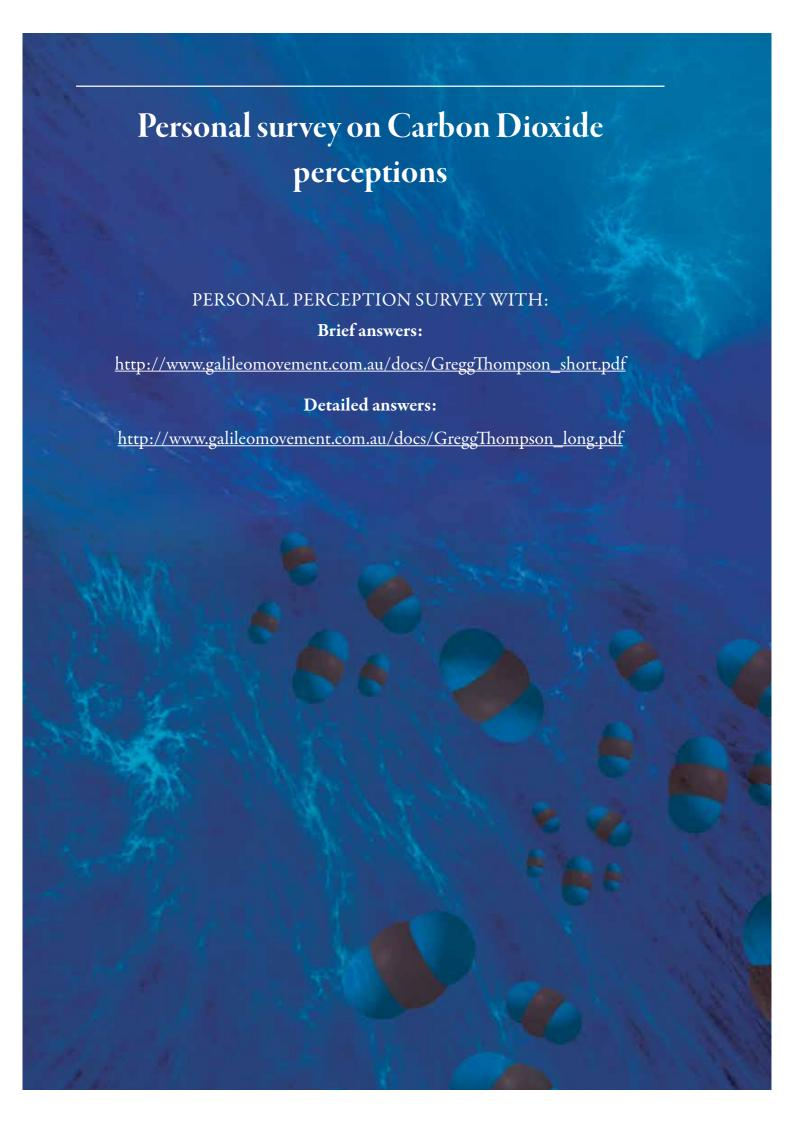
JULY 2011



Contents

Personal survey on Carbon Dioxide perceptions		vi
1	Basic Facts on Carbon Dioxide, CO2	1
2	Carbon dioxide is not carbon pollution	3
3	Conclusions	4
4	Calculations using basic facts on CO2	5
5	References	6
6	Addendum	10





Basic Facts on Carbon Dioxide, CO2

Nature's trace gas essential for all life on Earth

The figures below are readily verifiable in the public domain. Experts across Australia and overseas have confirmed them. References provided.

Even David Karoly, Lead Author and Review Editor for the UN IPCC on whose reports the government and Greens base their climate policy confirmed the figures.

(This is not to endorse David. In my experience he is one of those responsible for misrepresenting climate and science).

- > CO2 is Nature's colourless, odourless, tasteless gas essential for all life on Earth. Trees need CO2 to live. Crops need CO2 to live. We need trees and crops. CO2 is an aerial plant fertiliser. Higher concentrations of CO2 are beneficial for plants. As you read this you are exhaling CO2. It's not toxic.
- ➤ CO2 comprises less than 0.04% of air. That's less than 4x 1/100th's of one percent. (Actually 0.0385%)¹ *Reference 1*. This figure is from verified measurements and internationally accepted. Scientifically, CO2 is classified as a trace gas because air contains only a trace.

Separately from what's currently in the air, consider what's added annually:

- **)** Of Earth's annual production of CO2, humans produce just 3%, Nature 32 times more, 97%. *Reference* 2
- **)** Of the 3% produced by human activity, Aussie industry, transport and farms produce just 1.3%. Lets say 1.5%. *Reference 3*
- **>** The variation alone in Nature's production of CO2 is estimated to be four times the entire human production. We are not affecting the balance. *Reference 4*
- **CO2** stays in the air only 5-7 years, possibly less than 12 months, before Nature cycles it into plants, animals and oceans. *Reference 5*

Earth has had three atmospheres. During Earth's relatively recent geological past and during the period of Earth's current atmosphere, CO2 has almost always been far higher than it is currently. Scientists estimate that 550 million years ago it was 18%, 470 times higher than current (Plimer says 7%); 250-320 million years ago it was 1% (26 times); 100 million years ago it was 5% (130 times). Larger birds and even pterosaurs flew in Earth's past because the atmosphere was then denser. The atmosphere and its constituents vary naturally. Reference (7)

> Oceans contain, in dissolved form, 50 times the CO2 contained in Earth's entire atmosphere. CO2 is released from and absorbed into the oceans according to temperature. *Reference* 6

Thus, Nature overwhelmingly produces most of Earth's CO2 and Nature alone determines the amount in the air.

) Measurements of CO2 used by the UN's climate body reveal that CO2 levels are a consequence of temperature, not a cause. Temperature drives CO2 levels². *Reference 1*

Yet the UN's supposed climate body and the government claim the opposite.

- Measurements from ice cores containing CO2 confirm temperature changes lead changes in CO2 levels by 400-800 years. This likely explains the current rising overall trend in CO2 levels, 800 years after the Medieval Warm Period.
- ▶ Retired Canadian climate professor Tim Ball states that for every duration throughout Earth's history, temperature changes lead changes in CO2 levels. This is widely accepted scientifically. Temperature drives CO2 levels.

If humans ceased to produce CO2, Nature would simply release slightly more from the oceans. Relative to Nature's massive reserves of CO2, the amount Nature would release to replace human CO2 would be insignificant to Nature.

- **>** Each molecule of carbon dioxide combines an atom of carbon and two atoms of oxygen. Carbon dioxide is NOT carbon pollution.
- > Roughly, and in lay terms, in every 85,800 molecules of air, just 33 are CO2. For every 33 molecules of CO2 produced annually on Earth 32 are from Nature and known to be essential to all life on Earth. How can one molecule of the same gas produced by humans be blamed for supposed forecast, imminent, irreversible catastrophic global warming? It cannot.

)

Human production of CO2 is irrelevant and of no consequence to Nature or Nature's balance.

Ironically, burning coal simply returns carbon to carbon dioxide from where it came during formation of massive forests that later formed coal. Burning coal though cannot raise CO2 levels are determined by Nature.

² Seasonally, as ocean temperatures and biomass activity vary, atmospheric CO2 levels vary. Oceans cover 71% of Earth's surface and dominate the southern hemisphere. As vast southern ocean surfaces cool each winter CO2 is absorbed in huge quantities while northern hemisphere summer biomass absorbs CO2. In this way, global atmospheric CO2 levels drop as Nature completely overpowers relatively constant human CO2 production. Reference (1)

Seasonal and other natural variation in CO2 levels within each year is far higher than variation between years. Nature determines CO2 levels in air.

Carbon dioxide is not carbon pollution

CO2 is non-toxic. It's highly beneficial for plants. It's plant food. We put it in fizzy drinks, beer and champagne.

On the basis of non-toxicity, it's not pollution.

CO2 is colourless, odourless, and tasteless. It doesn't discolour the air.

On that basis it's not pollution.

CO2 stays in the air only 5-7 years, possibly less than 12 months, before Nature cycles it into plants, animals and oceans. It stays in the air only a short time before Nature cycles it back out of the air naturally.

On that basis it's not pollution.

Oceans contain, in dissolved form, 50 times the CO2 contained in Earth's entire atmosphere. CO2 is released from and absorbed into oceans depending on temperature. Thus, Nature overwhelmingly produces most of Earth's CO2 and ocean temperature determines its concentration in air.

Humans cannot affect the amount of CO2 in the air.

On that basis it's not pollution.

The variation alone in Nature's CO2 production is estimated to be four times the total human production. Human production of CO2 cannot affect Nature's balance.

On that basis it's not pollution.

Consider CO2 against the characteristics of various definitions of pollution:

- It's not noxious and does not impair the quality of air, water or soil. It does not degrade the environment nor impair its usefulness nor render it offensive. It's essential for all life on Earth;
- It doesn't make land, water or air dirty or unsafe to use. It does not cause disease;
- > It doesn't harm ecosystems. It's essential for ecosystems;
- > It doesn't harm plants and animals. It's essential for plants and animals;
- > It doesn't cause discomfort, instability or disorder;
- > It's natural and as a by-product of industry is beneficial to life;
- > It doesn't accumulate;
- > It doesn't upset Nature's balance;
- > It remains in the air for only a short period;

- It doesn't contaminate (apart from production by Nature's volcanoes and then only locally and under rare natural conditions when in concentrations and volumes far higher than anything humans can produce);
- > It's not a foreign substance;
- It does not create light, heat, noise or radioactivity; nor distort our senses.

A member of The Galileo Movement, John Cribbes wrote to the UN IPCC in Geneva for its advice. On Saturday, June 18th, 2011, Dr. Mary Jean Bürer, Scientific Consultant with the IPCC replied, quote:

"On your question about whether CO2 is a pollutant, I can not answer that as I have not found the answer in one of our reports."

Each molecule of CO2 is produced by combining one atom of carbon with two atoms of oxygen. Carbon dioxide is not carbon.

On what basis do Senator Brown, Minister Greg Combet, Senator Christine Milne, and Prime Minister Gillard claim carbon dioxide, CO2 is carbon pollution? In making this false claim they are contradicting Nature, science and definitions of pollution. To the extent that their comments are reckless or dishonest their claim is fraudulent.

Knowingly or recklessly stating or implying a falsity is a lie.

Saying CO2 levels drive temperature is a whopping lie, the reverse of reality.

Claiming Aussies affect the air's CO2 level is lying.

Saying CO2 is carbon pollution, or any type of pollution is lying.

Carbon dioxide taxing and trading (rationing) schemes are based on lies.

When government lies, lying becomes the issue.



3 Conclusions

Carbon dioxide, CO2 is not pollution of any kind.

Carbon dioxide cannot do what is claimed by government and Greens.

It is impossible for humans to control carbon dioxide levels in the air.

To attempt to control carbon dioxide levels in the air is futile.

It is an act of selfish, weak, cowardly stupidity to lie to divert funds from real environmental and humanitarian needs. It is shameful and inhumane.

Calculations using basic facts on CO2

Approximate calculations using the figures presented in Chapter 1.

Of Earth's annual production of CO2 by humans and Nature, the percentage produced by Aussie industry, transport and farms is 0.045%

Lets calculate: $0.03 \times 0.015 = 0.00045$

Converting back to a percentage is 0.045%

The government wants to cut that by 5%.

That cut would be $0.045 \times 0.05 = 0.002\%$ drop in CO2 production

That cut would be: 0.002% of the CO2 produced every year on Earth.

That is two 1/1000's (thousandths) of one percent.

- Of Earth's air, we have two numbers for the percentage of Earth's air that is CO2 produced from Aussie activity (industry, transport, and farms)
 - > Experts say 0.000018% of the air over many years
 - **)** David Karoly, based on his number that he failed to substantiate says remove one zero, making it 0.00018%.

Now, reduce that by 5% as the government wants. That's a reduction of 0.0000009% of the air. Or, using David Karoly's unsubstantiated factor, it's 0.000009%.

For that the ALP and Greens want to decimate the Australian economy. The Coalition is willing to stand by and not challenge the corruption and the futility. The Coalition prefers another method, Direct Action. Yet fails to confront the corruption of science and waste of government funds.

According to the government's Chief Climate Commissioner, Tim Flannery: after considering the growth in population and the economy from the year 2000 to 2020, the 5% cut in CO2 production would be 26% per person. That's slicing off more than one quarter of our energy to reduce Australian human CO2 by 0.0000009% or 0.000009% of the atmosphere.

(Tim made that statement in Ipswich on April 7th, 2011)

Or if cut by 40% as Greens demand, that's a drop of 0.000007% of the air. Or by David Karoly's unsubstantiated figure, 0.00007% of the atmosphere.

That's all for no benefit—because CO2 levels are a consequence of temperature, not a cause.

They're stealing our money and regulating to control our lives for no benefit.

The core issue is money and control. Control of ... you. Control of us.

Reference 1

 $\frac{http://www.esrl.noaa.gov/gmd/obop/mlo/programs/esrl/co2/img/img_mlo_co2_recent.}{gif}$

Or through this page.

http://www.esrl.noaa.gov/gmd/obop/mlo/programs/esrl/co2/co2.html

This is the source of UN IPCC data on CO2 levels.

http://www.galileomovement.com.au/science_futility.php

Please note the graph entitled 'Atmospheric Carbon Dioxide at Mauna Loa since 1990' to see for yourself the seasonal variation in the air's CO2 levels. Temperature drives CO2 levels.

The same is true for the last 600,000 years. Temperature drives CO2 levels.

Interview by eminent climate professor and environmental expert, Professor Tim Ball:

http://podcasts.mrn.com.au.s3.amazonaws.com/alanjones/20110527-aj2-timothyball.mp3

This is accepted internationally. It is universally consistent with real-world data from actual measurements and with Henry's Law.

Although Wikipedia is unreliable on political topics including global warming, it is useful for basic data such as composition of Earth's air:

http://en.wikipedia.org/wiki/Earth_atmosphere

http://en.wikipedia.org/wiki/Atmosphere_of_Earth

Ignore Wikipedia's misunderstood use of the term greenhouse. To understand why, go to

http://www.galileomovement.com.au/science_futility.php

On that page and near the top in the 'Jump to' list, click on <u>Three differing scientific groups on the Greenhouse Gas Effect Theory/Supposition</u>

That will take you to a brief summary of three views on the supposed greenhouse gas effect.

Data shows that the greenhouse supposition is not producing any warming. Groups 2 and 3 strongly agree on that. Group 1 has no data to justify its claim of warming. The basic greenhouse theory is nonsense, or if true, insignificant.

Consider for yourself in 'Food for thought', below.

Reference 2

http://www.eia.gov/FTPROOT/environment/057304.pdf

See Table 3, page 5 from the USA's Department of Energy.

DOE cites UN IPCC.

The UN IPCC diagram to which the DOE refers cannot be found. That is not unusual. The UN IPCC seems to move things around.

Interviewed by Alan Jones, David Karoly confirms 3%. He later confirmed it in writing in an e-mail to Alan Jones.

Refer to interviews below of scientists and Monckton who confirm 3%.

Professor Tim Ball cites Dr. Dietrich Koelle.

Reference 3

Widely accepted and agreed. No contrary opinions.

Refer to interviews below of Karoly and Monckton.

In researching for you this source was found:

http://www.abs.gov.au/ausstats/abs@.nsf/0/7C10C76736F68A5FCA2575DF001CA9A2 <u>OpenDocument</u> and scroll to 'AUSTRALIA AND THE REST OF THE WORLD'.

Reference 4

Professor Tim Ball, quoted in 'Climate: the Counter Consensus' by Professor Bob Carter, palaeoclimatologist, page 74.

Reference 5

5-7 years is widely accepted in scientific papers cited by Viscount Monckton in his lecture at Cambridge University made into a free video, 'Apocalypse? No!'

http://video.google.com/videoplay?docid=5206383248165214524

Tom Quirk refers to recent scientific studies concluding residence time is 12 months or less. Refer to second paragraph of his Conclusion.

http://icecap.us/images/uploads/EE20-1_Quirk_SS.pdf

Reference 6

Another widely accepted figure. Among other references it is cited in the UN IPCC's 2007 report: http://www.ipcc.ch/pdf/special-reports/srccs/srccs_chapter6.pdf

Reference 7

'A Short History of Planet Earth', Plimer (2001), figure on page 128.

And:

http://www.geocraft.com/WVFossils/Carboniferous_climate.html

Diagram entitled: 'Global Temperature and Atmospheric CO2 over Geologic Time'

Reference 8

Beck, E-G, 2007. 180 years of CO2 gas analysis by chemical methods, *Energy and Environment*, Volume 18, No.2. [Accessed July, 2011]

http://www.biomind.de/nogreenhouse/daten/EE%2018-2_Beck.pdf

Carter, R, 2010, Climate: the Counter Consensus, Stacey International, page 72

Interviews of scientists by Alan Jones (as at Th.07.07.11):

Richard Lindzen:

http://podcasts.mrn.com.au.s3.amazonaws.com/alanjones/20110517-aj2-richardlinzen.mp3

Tim Ball:

 $\underline{http://podcasts.mrn.com.au.s3.amazonaws.com/alanjones/20110527-aj2-timothyball.mp3}$

David Karoly:

http://podcasts.mrn.com.au.s3.amazonaws.com/alanjones/20110525-aj2-davidkaroly.mp3

Bob Carter:

http://podcasts.mrn.com.au.s3.amazonaws.com/alanjones/20110531-aj2-bobcarter.mp3

Vincent Gray:

http://podcasts.mrn.com.au.s3.amazonaws.com/alanjones/20110608-aj2-vincentgray.mp3

John McLean:

http://podcasts.mrn.com.au.s3.amazonaws.com/alanjones/20110620-aj2-johnmclean.mp3

Stewart Franks:

http://podcasts.mrn.com.au.s3.amazonaws.com/alanjones/20110704-aj2-stewartfranks.mp3

Other interviews by Alan Jones (as at Th.07.07.11):

Malcolm Roberts, Project Manager (voluntary), The Galileo Movement

 $\frac{http://podcasts.mrn.com.au.s3.amazonaws.com/alanjones/20110518-aj2-malcolmroberts.}{mp3}$

Rodney Hide, current New Zealand government minister:

http://podcasts.mrn.com.au.s3.amazonaws.com/alanjones/20110621-aj2-rodneyhide.mp3

Don Nicholson, President, New Zealand Federated Farmers President:

 $\frac{http://podcasts.mrn.com.au.s3.amazonaws.com/alanjones/20110621-aj3-donnicholson.}{mp3}$

Viscount Monckton:

 $\frac{http://podcasts.mrn.com.au.s3.amazonaws.com/alanjones/20110707-aj1-lordmonckton.}{mp3}$

Andrew Forrest, Fortescue:

 $\frac{\text{http://podcasts.mrn.com.au.s3.amazonaws.com/alanjones/20110707-aj2-andrewforrest.}}{\text{mp3}}$

